harman/kardon[®]



Quick-Start Guide

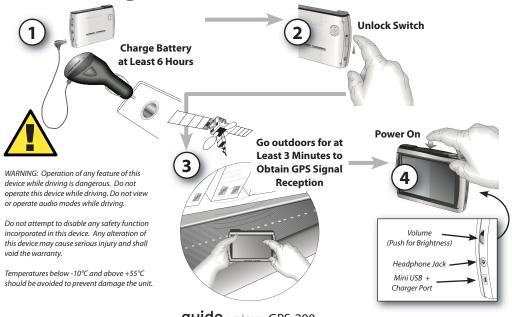
What's in the Box

GPS-200 Car Charger USB Cable Fold-Flat Mounting Bracket Plastic Disc for Dash-Mount

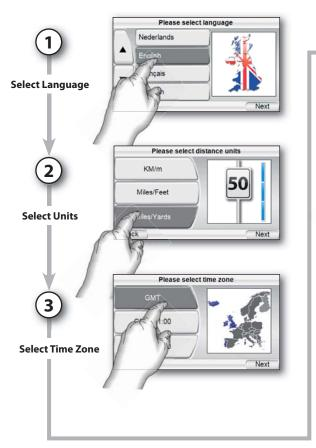
Alcohol Cleaning Pad Quick-Start Guide Carrying Case



Before You Begin



Setup Wizard

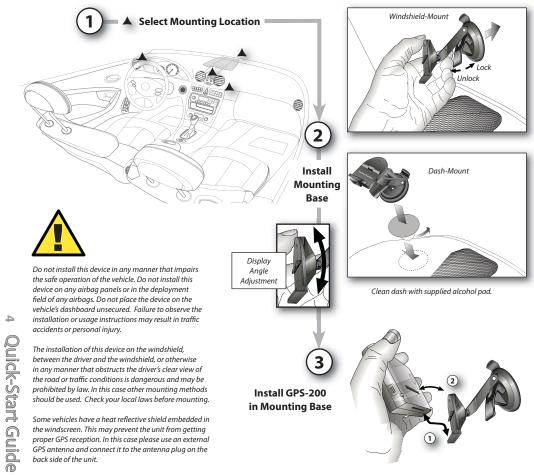






The geographic information provided by this device serves as a navigational aid only and does not include information pertaining to construction, road closures, speed restrictions, road or traffic conditions, or other circumstances relevant to public safety. The driver must always be aware of the actual road conditions and surroundings, and decide whether or not to follow the information provided by this device. Obey all traffic laws and observe safe driving practices. The manufacturer does not accept responsibility for any inaccurate or incomplete information provided by this device.

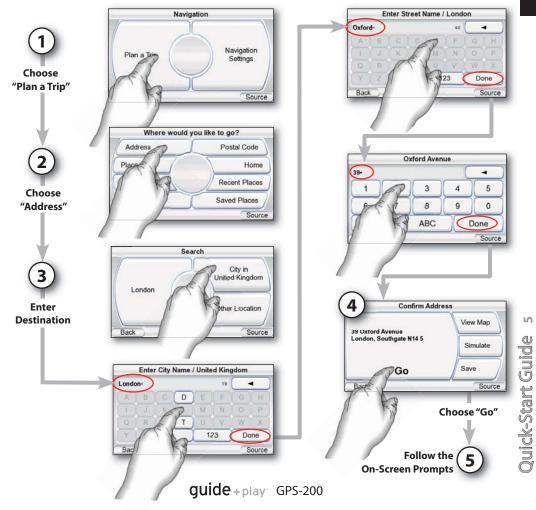
In-Vehicle Installation



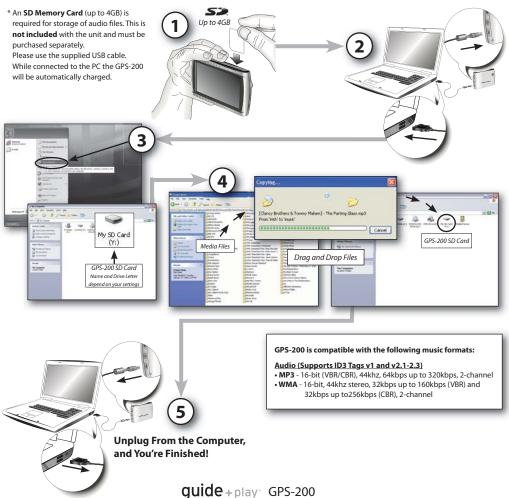
guide + play GPS-200

ŝ

Plan Your First Trip



Loading Media Files*



ົ

Quick-Start Guide

Syncing Media Files

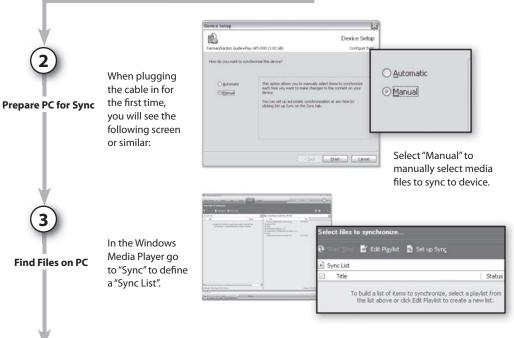
Requirements

- PC running Windows XP service pack 2 or higher.
- Windows Media Player 10 or higher installed on PC.
- Software decoder to play media files with Windows Media Player.
- SD card (FAT32 format) with sufficient free space to hold media files to sync.

Prepare GPS-200 for Sync



- Insert the SD card into the GPS-200's SD card slot.
- Disconnect the USB cable from the GPS-200.
- Enter "Settings" menu, go to "USB" and select "MTP".
- Use supplied USB cable to connect the GPS-200 to a PC USB hub.



Syncing Media Files



Select Files



Select the files you wish to sync from the sync list. If necessary, Windows Media Player will automatically transcode audio files to the format supported by the GPS-200. In order to do this, the decoder required for the media format must be installed on the PC – this can be tested by playing the media file using Windows Media Player. If it plays, the decoder is installed. If it does not play, the decoder must be installed first.



Sync Files

Once you've selected files to sync, press the "Start Sync" button. Wait for the sync operation to finish.





Finished

Once the sync is finished, the media file is on the SD card. Unplug the USB connection to play the media files on the GPS-200 from the "Music" menu.



guide + play GPS-200

00

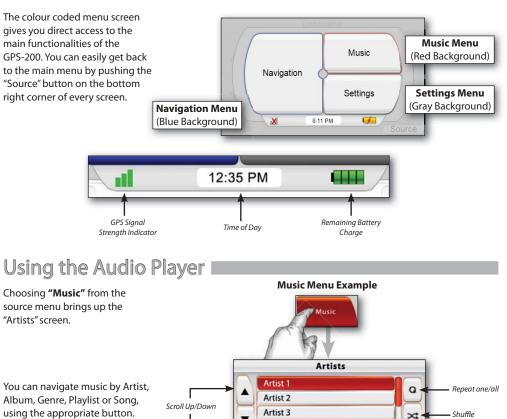
ENGLISH

Main Menu

Please note that correct ID3 tag

information is required for other

than Song based browsing.



Quick-Start Guide

σ

guide + play GPS-200

Artist

Back

File Display

Options

Artist 4

Album

Genre

Playlist

Song

Source

File Name

Listening to Audio (Car)

10

Quick-Start Guide



Troubleshooting

SYMPTOM	SOLUTION
Unit does not turn on at all	Charge battery, check UNLOCK switch
Unit does not have a good GPS signal	Make sure the unit has a clear and unobstructed view of the sky If your vehicle has a heat reflective shield you might have to use an external GPS antenna.
Unit does not have any songs to play	Requires loading to SD card.
Computer sees unit as "MTP Device"	Change "USB" preferences in "Settings" menu.
Screen is too bright or too dim	Adjust in "Settings" menu or press rotary wheel on the right side.
Volume is too low for navigation prompts	Adjust volume using rotary wheel on the right side.
Suction cup mount is loose	Reposition with moderate force.
Screen is loose on mount	Make sure it is securely "clicked" into place on both the bottom and back.
Unit is unresponsive, won't power off	Using a paper clip, press the reset button on the right side of the bottom panel.
No audio playback	Be sure that the media file type is supported by the unit.

For customer support and access to the complete GPS-200 User's Manual please go to http://www.harmankardon.com



$$\label{eq:constraint} \begin{split} & \text{Temperatures:} \\ & \text{Standard operation:} \quad -10^\circ\,\text{C}\,(+14^\circ\,\text{F})\,\text{to}\,+55^\circ\,\text{C}\,(+131^\circ\,\text{F}). \\ & \text{Short period storage:}\,-20^\circ\,\text{C}\,(-4^\circ\,\text{F})\,\text{to}\,+60^\circ\,\text{C}\,(+140^\circ\,\text{F}). \\ & \text{Long period storage:} \qquad 0^\circ\,\text{C}\,(+32^\circ\,\text{F})\,\text{to}\,+25^\circ\,\text{C}\,(+77^\circ\,\text{F}). \end{split}$$

guide + play GPS-200

Declaration of Conformity

CE

We, Harman Consumer Group, Inc. 2, route de Tours 72500 Château du Loir FRANCE

declare in own responsibility that the product described

in this manual is in compliance with technical standards:

EN 60950-1:2001+A11

EN 55022:1998+A1:2000+A2:2003

EN 55024:1998+A1:2001+A2:2003

EN 61000-3-2:2000

EN 61000-3-3:1995+A1:2001

Klaus Lebherz Harman Consumer Group, Inc. Chateau du Loir, France. 06/07

harman/kardon^{*} guide + play^{**}



H A Harman International® Company

